Series RHPX

Passive and Active Temperature Outputs, Indoor and Outdoor Enclosures







Wall Mount with HDPE filter with shield

Wall Mount HDPE Filter



Wall Mount with Bronze Filter





Large Enclosure with Heat **Radiation Shield**

Benefits/Features

- Reduced installation costs with multiple on-board sensors
- Minimal maintenance with UV rated outdoor enclosures
- UL 2043 compliant allows installation into the plenum space
- Easy installation with removable terminal block, attached lid, and cable management

Applications

- Air economizers
- Outdoor humidity and temperature reference
- Pool room humidity monitoring
- Building energy management systems
- Commercial HVAC systems
- Clean rooms
- Museums
- Data centers

Description

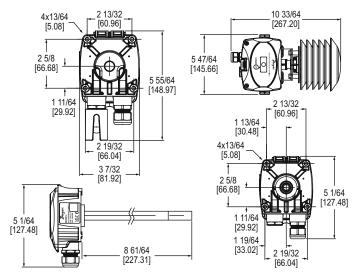
The Series RHPX Humidity and Temperature Transmitter accurately monitors the humidity and temperature for building control functions to maximize occupant comfort and minimize operating costs. Featuring capacitance polymer humidity sensors, models are available in 2% and 3% accuracies. An optional two-line alphanumeric LCD display is available. The high accuracy, long term stability and reliable operation in multiple enclosure styles make the Series RHPX an excellent choice for monitoring humidity and temperature in building energy management systems, commercial HVAC systems, clean rooms, museums and data centers. The Series RHPX can be optionally configured to supply absolute or relative humidity or dew point in addition to enthalpy.

Specifications

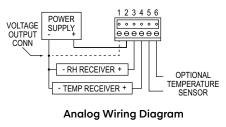
Humidity Measurement Range	0 % to 100 % humidity.
Temperature Measurement Range	
Humidity Sensor Accuracy	Model specific, ±2 % or ±3 %, at 10 % - 90 % RH and 25 °C (77 °F).
	±0.9°F @ 77°F (±0.5°C @ 25°C).
Solid State Band Gap	
	±0.2°C @ 25°C (±0.36°F @ 77°F) (analog models only).
Thermistor	
	DIN Class B; ±0.3°C @ 0°C (±0.54°F @ 32°F) (analog models only).
	Relative humidity: 0.1%; temperature: 0.1°F/°C; absolute humidity: 0.1 g/m3.
· · · ·	4-20 mA or 0-5 V dc, 0-10 V dc at 5 mA max, field selectable.
	4-20 mA or 0-5 V dc, 0-10 V dc at 5 mA max, field selectable.
Passive Temperature Sensors	Types II and III: Solid state band gap; Curves A, B, and F: Thermistor; Curves D and E: Platinum RTD DIN 385, Balco 1K (analog models only, availability is sensor configuration dependent).
Network Communication	BACnet MS/TP protocol or Modbus® RTU (communicating models only).
Supported BAUD Rates	9600, 19200, 38400, 57600, 76800, 115200 (communicating models only).
	120 $Ω$ (communicating models only).
Operating Temperature Range	-40°C to 60°C (-40°F to 140°F); With LCD: -20°C to 60°C (-4°F to 140°F).
Power Requirements	Communications model: 14 to 35 Vdc or 10 to 32 Vac; Analog model: 4-20 mA: 10 to 35 Vdc; Vout: 15 to 35 Vdc or 15 to 29 Vac.
Wiring Connection	Removable terminal block.
Electrical Entry	1/2" NPS thread. Cable gland included.
Humidity Sensor	Capacitive polymer.
Enclosure Material	UL 94 V-0.
Enclosure Rating	IP66.
Optional Display	Two (2) lines of alphanumeric characters with eight (8) characters per line.
Weight	Duct: 198.4 g (0.44 lb); wall mount: 170 g (0.38 lb); large housing: 340.2 g (0.75 lb); large housing with radiation shield: 1247.4 g (2.75 lb).
	-40°C to 70°C (-40°F to 158°F); With LCD: -30°C to 70°C (-22°F to 158°F).
Additional calculations	Absolute humidity: (0 to 50) g/m3 or (0 to 3000) lb/mmcf; dew point -75 °C to 60 °C (-102 °F to 140 °F);
	enthalpy (-40 to 411) kj/kg or (-17 to 177) Btu/lb.
Compliance	BTL, CE, UL 2043*, UL-60335-2-40**.
	* UL 2043 compliance limited to models:
	RHPX-XS(B,S,W) Wall Mount
	RHPX-XS(D,E)-XX-X Plastic Probe Duct Mount without LCD RHPX-XS(F,G)-XX-X SSTL Duct Mount with LCD
	RHPX-XS(F,G)-XX-X SSTE Duct Mount with LCD RHPX-XL(B,S,W) Large Wall Mount without LCD
	RHPX-XL(H) Large Wall Mount without LCD & Solar Radiation Shield
	** Meets UL-60335-2 clause 30.103DV.1 through UL2043 compliance
	с ,

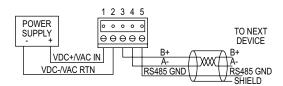


Dimensions



Wiring Diagram

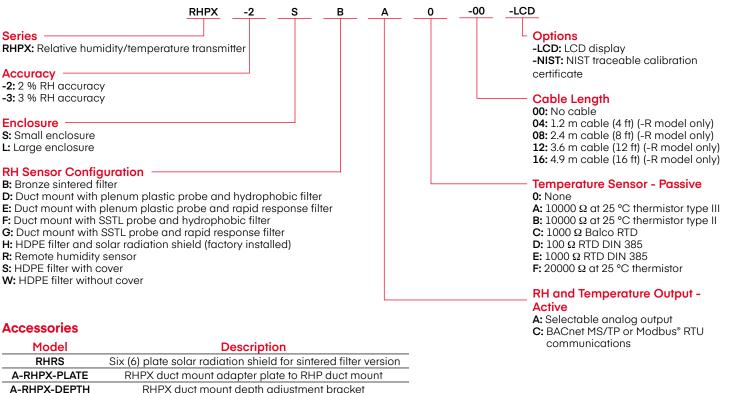




Communicating Wiring Diagram

How to Order

Use the **bold** characters from the chart below to construct a product code.



RHPX duct mount depth adjustment bracket

Modbus® is a registered trademark of Schneider Electric USA, Inc.

©Copyright 2024 Dwyer Instruments, LLC Printed in USA 3/24

DS-RHPX Rev 1

Important Notice: Dwyer Instruments, LLC reserves the right to make changes to or discontinue any product or service identified in this publication without notice. Dwyer advises its customers to obtain the latest version of the relevant information to verify, before placing any orders, that the information being relied upon is current.

WEISS



Improving the world, one measurement at a time."





MILJOCO



